The Promise of Fintech: Financial Inclusion

Ratna Sahay

Monetary and Capital Markets Department International Monetary Fund APAC Regional webinar December 3, 2020

OUTLINE

F

Ν

D

Ν

G

S

- I. Motivation: Why do we care about financial inclusion?
- 2. Existing work & our contribution
- 3. Is fintech increasing financial inclusion?

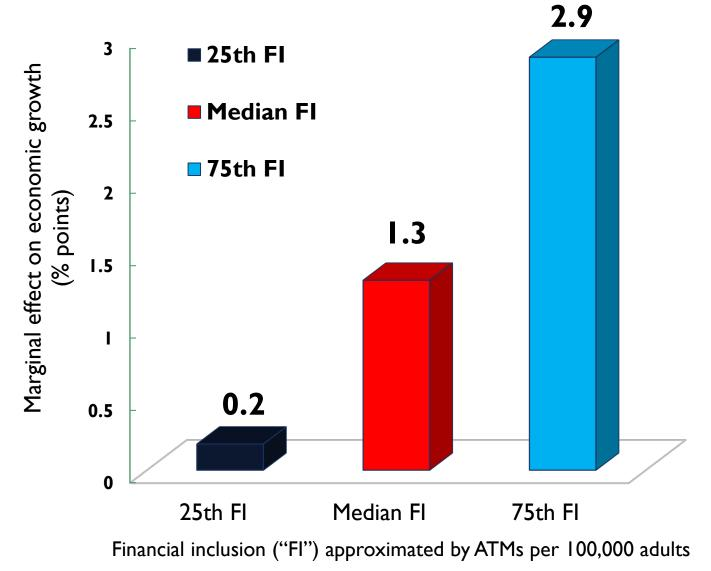


- 4. What are the macroeconomic implications of digital financial inclusion?
- 5. What are the constraints and risks to digital financial inclusion?
- 6. Key takeaways & policy implications



I. MOTIVATION: WHY DO WE CARE ABOUT FINANCIAL INCLUSION?

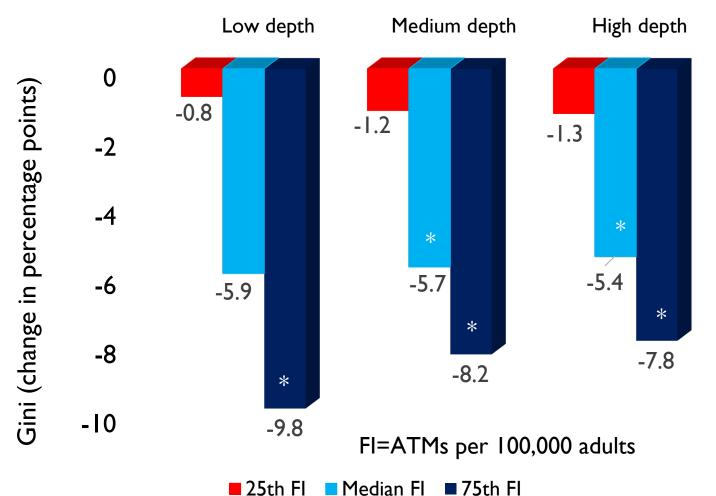
Inclusion-growth nexus: positive effect on economic growth



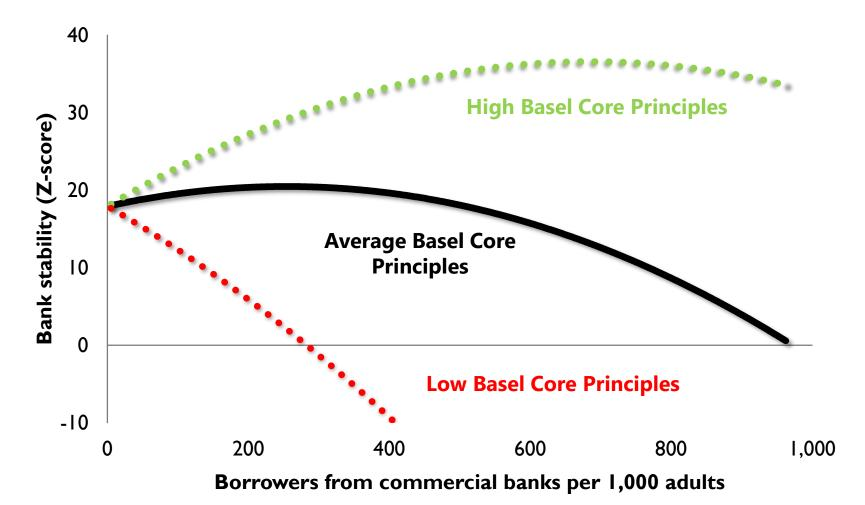
Source: IMF Staff Discussion Note 15/17 ("Financial Inclusion : Can it Meet Multiple Macroeconomic Goals?")

Financial inclusion reduces inequality, independent of depth

- Greater financial inclusion (payments) leads to lower inequality.
- Inequality falls more at lower depth.



Financial stability: regulation and supervision can help ensure that financial inclusion (credit) and financial stability (Z-score) go hand-in-hand



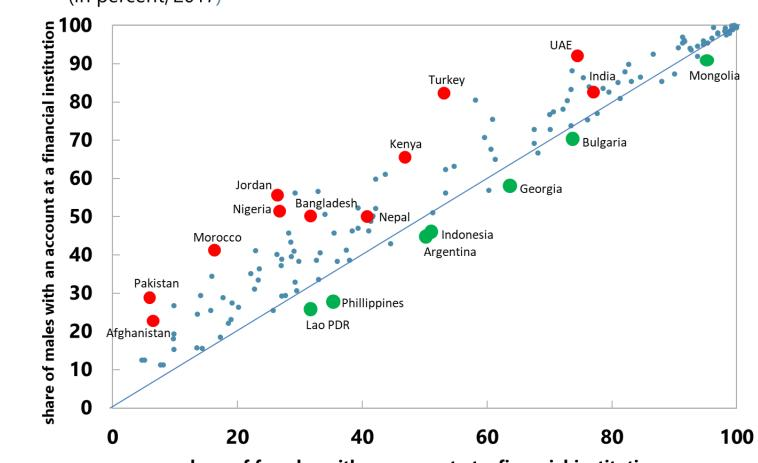
Source: IMF Staff Discussion Note 15/17, updated estimates with Financial Access Survey data till 2019.

Note: Bank stability is approximated by bank z-score, which captures banks' distance-to-distress (the amount of buffers banks have against shocks to earnings) and is represented by the formula: $z = (x-\mu)/\sigma$ where x is the observed value, μ is the mean of the sample, and σ is the standard deviation of the sample.

Financial inclusion: there is a long way to go

Adults with a Financial Institution Account

(In percent, 2017)

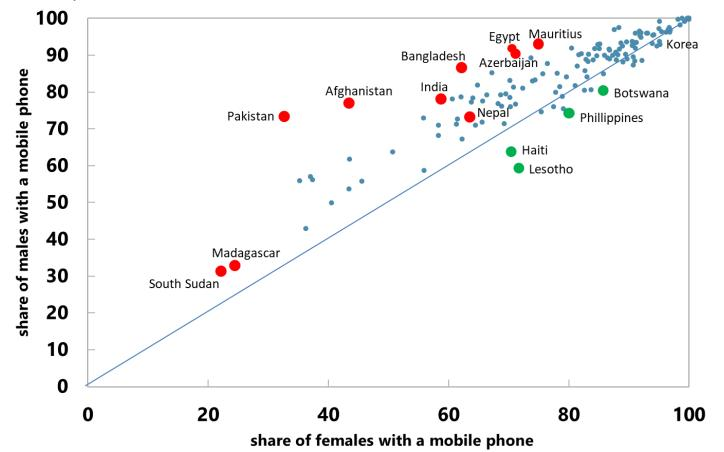


share of females with an account at a financial institution

Fintech is playing an increasing role in financial inclusion

Adults with Access to a Mobile Phone

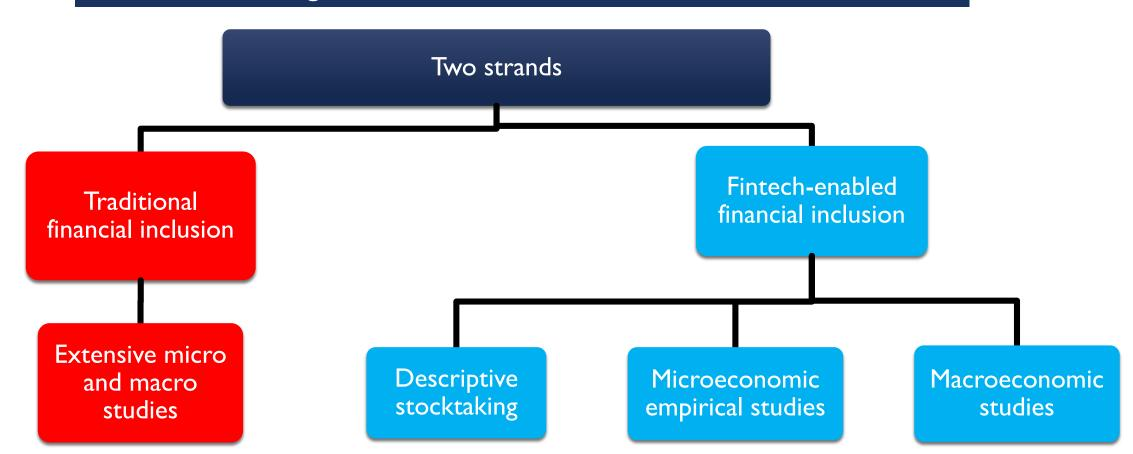
(In percent, 2017)



2. EXISTING WORK & OUR CONTRIBUTION



Existing work on fintech and financial inclusion

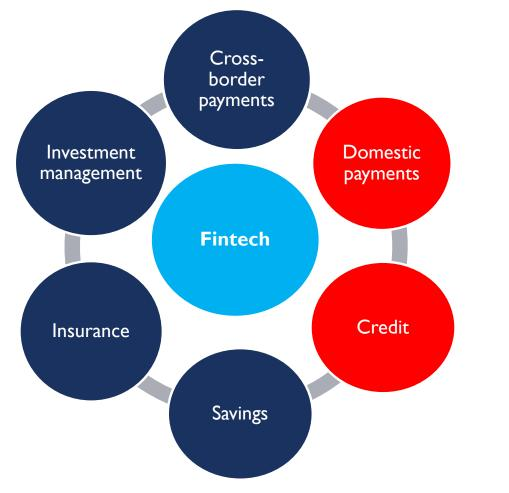


- Focus on financial inclusion through traditional means.
- Use of fintech services have not been included in financial inclusion.

- Majority firm-specific (M-Pesa, Ant Financial) and/or countryspecific micro-empirical work (Africa).
- Piecemeal approach: focus on one aspect.
- Macroeconomic literature virtually non-existent.

Goal of new research: comprehensive cross-country analysis of the relationship between fintech and financial inclusion

Focus: payments & credit



Questions

- I. Is fintech increasing financial inclusion?
- 2. What are the macroeconomic implications
 - of digital financial inclusion?
- 3. What are the constraints and risks to

digital financial inclusion?

Our contribution: first macro study of digital services



- First comprehensive macro-focused empirical research: new financial inclusion measure is used for cross-country empirical analysis on fintech's drivers and macroeconomic effects.
- New comprehensive measure of financial inclusion in payments: this includes access to and usage of digital financial services covering 52 developing and emerging economies.
- Addresses limitations of the data and empirical analysis: complement the quantitative analysis with interviews with relevant stakeholders.

Two-pronged approach: empirical analysis + interviews with fintech stakeholders

Interviews


Data

70 + stakeholders

- Fintech companies
- Banks
- Regulators
- Think tanks

All regions

• AFR, APD, EUR, MCD, WHD



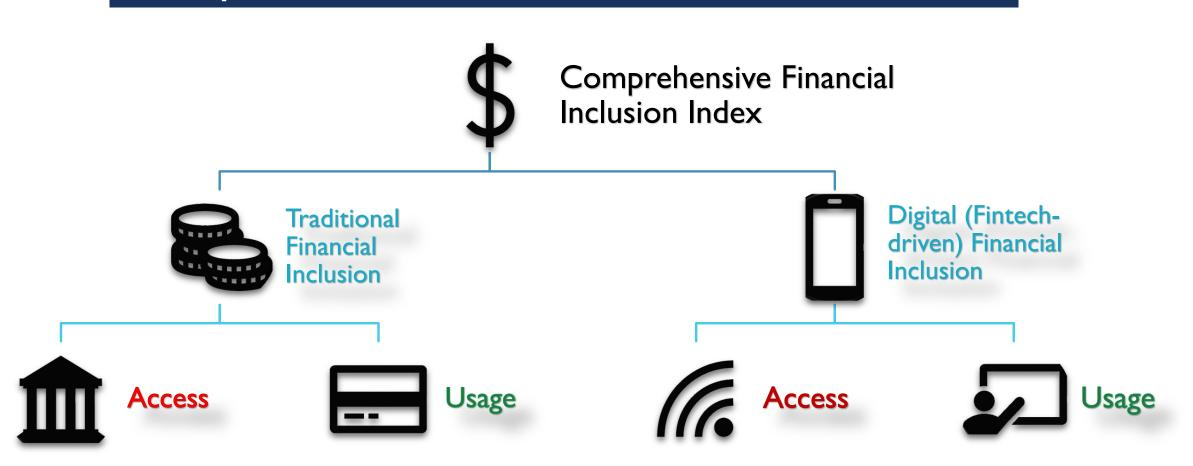
Payments: 52 emerging and developing countries

- IMF Financial Access Survey
- World Bank Global Findex
- GSMA Mobile Money Database
- International Telecommunication Union

Credit: 109 countries

 Cambridge Centre for Alternative Finance: marketplace lending database

Comprehensive measure of financial inclusion



Note: The index is constructed using a three-stage principal component analysis.

3. IS FINTECH INCREASING FINANCIAL INCLUSION?

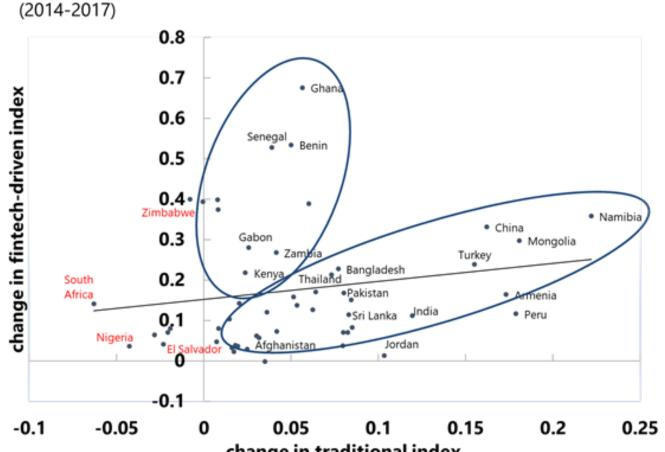


Digital financial inclusion in payments is growing everywhere, even where traditional is not

Interviews confirm findings:

- Accessible: mobile phones
- Low cost
- Flexible
- User-friendly
- Efficiency
- Customization

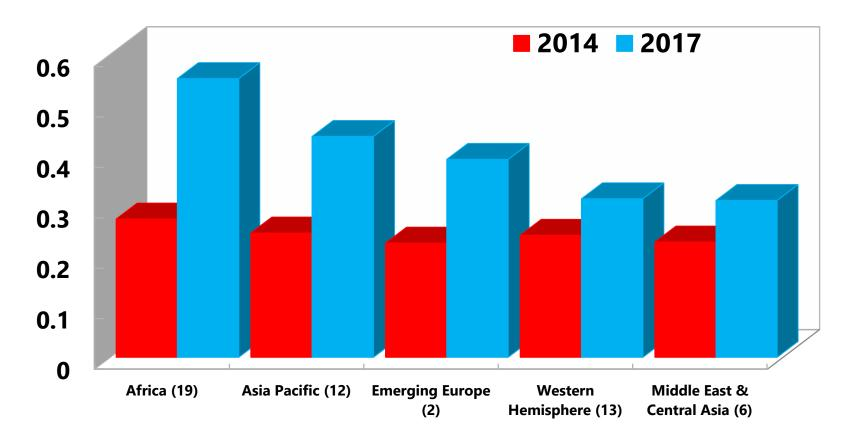




16

Africa and Asia-Pacific are leading in adoption of fintech payments

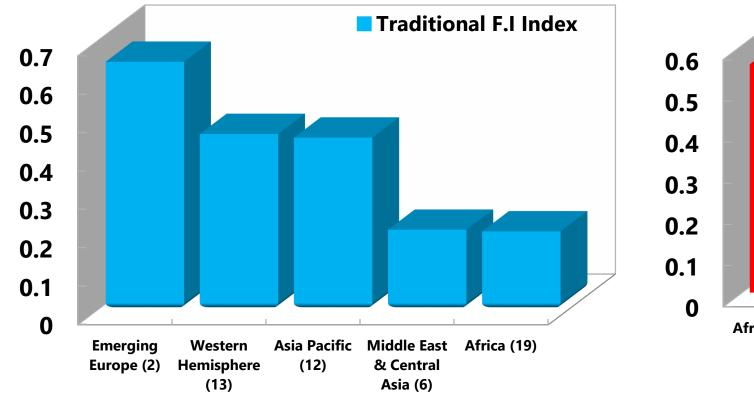
Fintech-driven Financial Inclusion Index



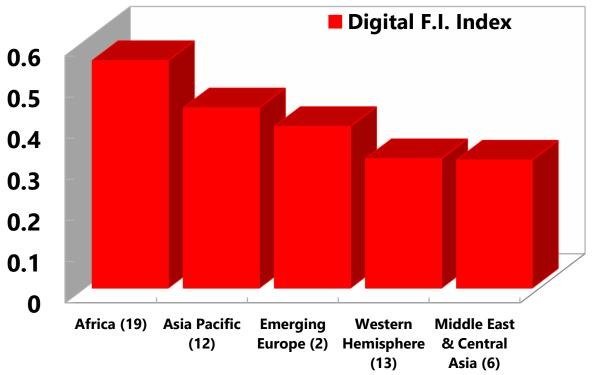
Source: IMF Staff Calculations

Traditional vs. fintech: regions rank differently

Traditional Financial Inclusion, 2017



Digital Financial Inclusion, 2017

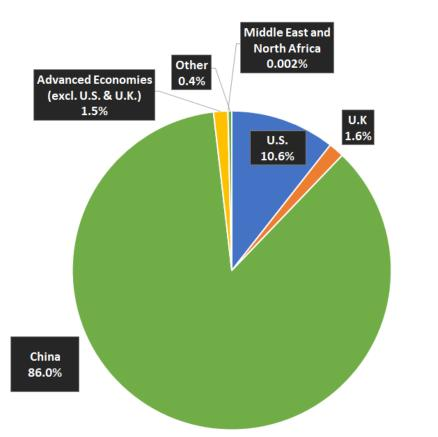


Source: Global Findex, FAS, GSMA, ITU, IMF Staff Calculations. Indices ranges from 0 to 1 where 1 indicates higher financial inclusion. Traditional and digital financial inclusion indices are not directly comparable. Based on a sample of 52 emerging and developing countries for which data is available. The numbers in parenthesis in the LHS chart shows the number of countries included in each region.

China dominates the global market for fintech credit, followed by U.S. & U.K...

Global Volume of New Fintech Credit, 2017

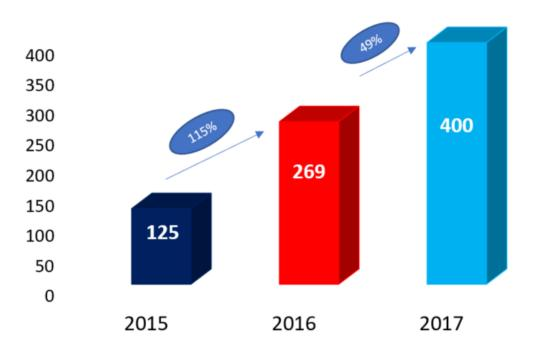
(In percent of fintech credit)



...but it is growing rapidly even in other parts around the world

Global Fintech Lending

(In billions of USD)



Sources: Cambridge Centre for Alternative Finance and IMF Staff Calculations. Full dataset for Emerging and Developing Europe, MENA and SSA not available for 2017.

Fintech credit: low base, fast growth—especially consumer credit

Global Fintech Lending by Main Segments (In billions of USD)

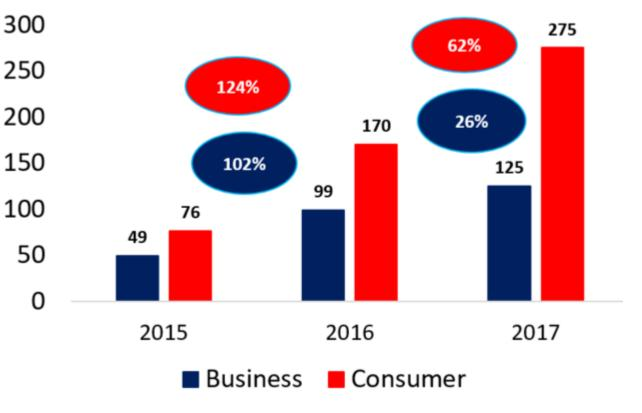
Interviews

How does digital lending work?

- Alternative sources of data for creditworthiness assessment
- No collateral requirements

Why is digital lending growing fast?

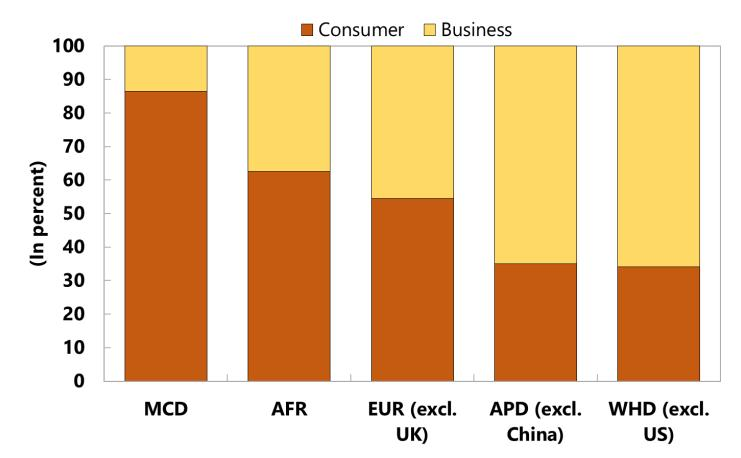
- Speed
 - Simplicity Customer experience
- Convenience



Sources: CCAF and IMF staff calculations. Excludes non-sovereign territories. Full dataset for Emerging and Developing Europe, MENA and SSA not available for 2017.

Credit composition varies widely across regions

Fintech Credit Composition by Regions, 2017



4. WHAT ARE THE MACROECONOMIC IMPLICATIONS OF DIGITAL FINANCIAL INCLUSION?



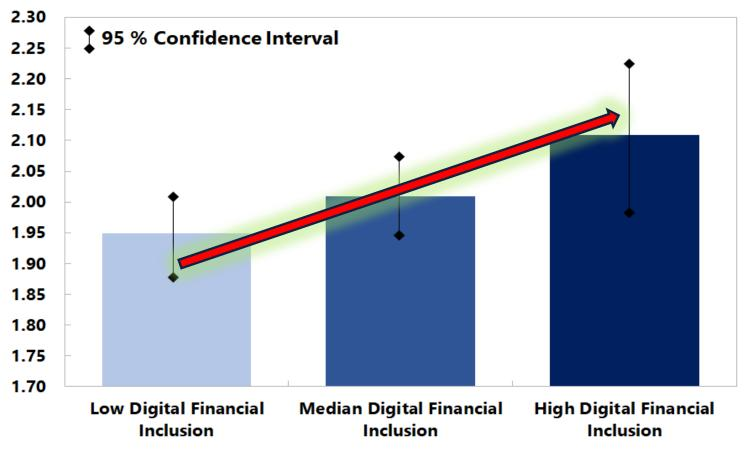
Growth: digital financial inclusion is associated with faster growth

Interviews: how does digital financial inclusion support growth?

- From digital payments to digital credit
 - Consumer credit: consumption smoothing
 - SME credit: working capital and investment

Impact of Digital Financial Inclusion in Payments on Growth

(In percent of annual GDP growth)



Implications of COVID-19 for digital financial inclusion

A more rapid shift towards digital financial inclusion:

- SARS epidemic in 2003
- Supportive measures: e.g. lowering fees and increasing limits on digital transactions

Mitigate the economic impact of the COVID-19 pandemic, and support the recovery:

- Ensure continued access to financial services
- Deliver government support effectively and securely
- Support consumption, innovation and hence productivity through digital economy developments.

Fintech companies are filling the gap left by traditional banks...

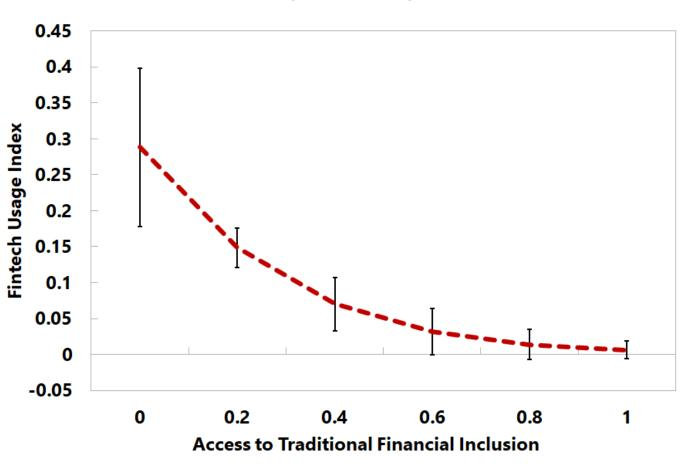
Interviews: various models

- Niche markets
- Competition (e.g. digital banks)
- Collaboration

Data: "filling the gap"

- More digital payments where traditional financial access is limited
- Higher digital lending where bank branches are few

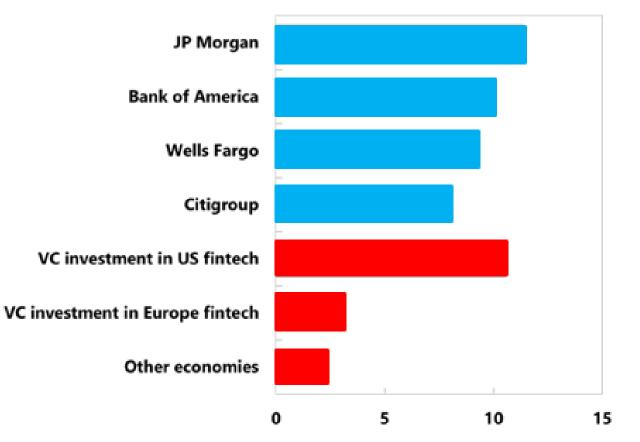
Fintech is "filling the gap" (2014-2017)



...while big banks are responding to the disruptions from fintech

2019 Tech Spending in Fintech

(In billions of USD)



Source: Bank disclosures, data compiled by Bloomberg, KPMG Pulse of Fintech Report and Innovate Finance Investment landscape report, based on Pitchbook Data. Note:VC investment data based on 2018 levels. Other economies include Canada, Hong Kong, Japan, India, and Brazil..

5. WHAT ARE THE CONSTRAINTS AND RISKS TO DIGITAL FINANCIAL INCLUSION?



Digital financial inclusion faces several constraints

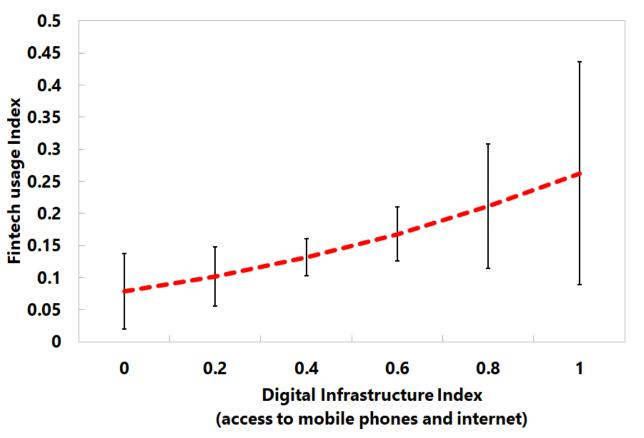
Constraints: interviews

- Regulatory uncertainty
- Technological expertise the "coders"
- Funding
- Financial & digital literacy

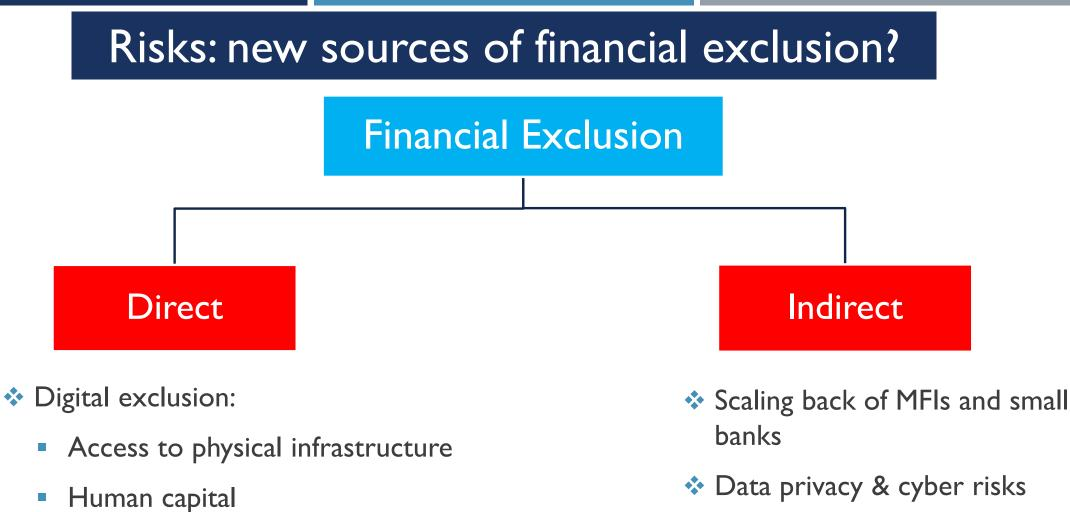
Findings from data analysis

- Payments
 - Digital infrastructure & mobile money agents
 - Trust/ familiarity with financial services
 - Quality of governance
 - Efficiency of traditional financial institutions
 - Competition in the financial sector
- Lending
 - Borrower information
 - Legal rights

Marginal effects of digital infrastructure on fintech usage (2014, 2017)



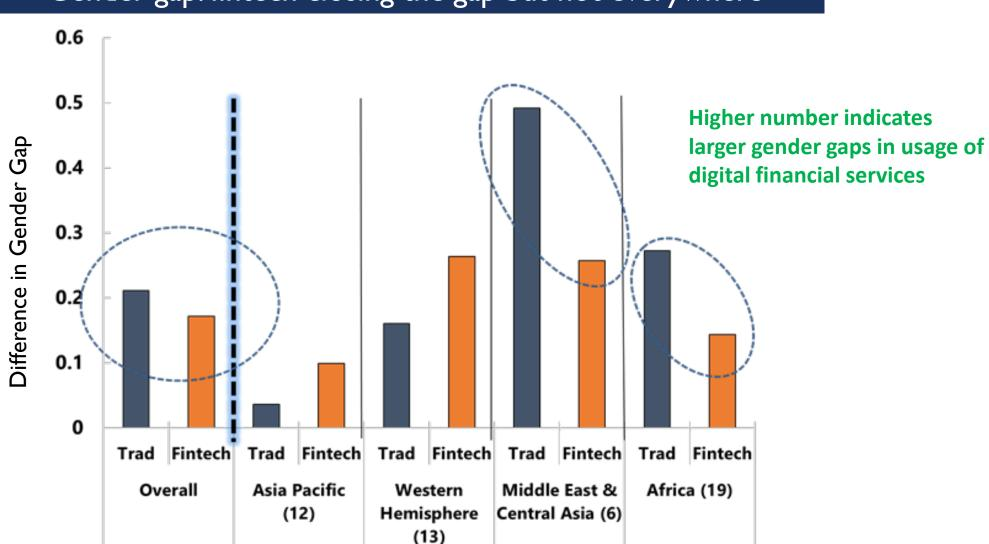
Source: IMF Staff Calculations based on a fractional logit regression for 52 developing and emerging economies.



- Biases in historical data and/or algorithms
- Credit procyclicality

Gaps in safety net arrangements

29



Gender gap: fintech closing the gap but not everywhere

Source: IMF Staff calculations.

Note: 'Trad' stands for traditional financial inclusion. The gender gap is defined as the percentage difference between the male and female financial inclusion index. Higher values indicate a larger gender gap.



6. KEY TAKEAWAYS & POLICY QUESTIONS

31

Key Takeaways

Motivation: positive impact of traditional financial inclusion on growth and inequality

Trends: fintech has increased financial inclusion in payments, particularly in Africa and Asia; fintech lending focused on China, but low base everywhere

* Impact

- **Growth:** digital financial inclusion is associated with higher GDP growth
- Gender-gap: fintech closing the gap but not everywhere
- * Banks: fintech filling the gap in traditional financial inclusion
- Business models: range from collaboration to competition between incumbents and disrupters

 Constraints/Enablers: infrastructure, financial and digital literacy, strength of institutions and regulation, technological expertise, funding
Risks: new forms of financial exclusion

Post-COVID Implications

To avoid likely acceleration of pre-existing risks...

- Support inclusive recovery: invest in digital infrastructure for all, enhance financial and digital literacy
- Keep up regulations and supervision: consumer and data protection, financial integrity, cybersecurity, and interoperability across users and national borders
- Invest in human capital: global shortage of "coders"

...and address new risks emerging.

Ensure sufficient competition: retrenchment by smaller fintech companies could lead to greater concentration and reduce financial access of small customers

Policy questions: what can governments do to deepen financial inclusion?

- What regulations are needed for a safe development of fintech which preserves financial integrity?
- How to ensure a level playing field among players of different sizes?



- How to achieve financial and digital literacy?
- How to identify and address macrofinancial risks of digitalization, arising for example from greater interconnectedness between banks and (often unregulated) non-banks?
- How to prevent digital financial exclusion, as political and social costs of fintech excluding large segments of the lower income society can be large?
 - How to achieve international cooperation to address data privacy, cybersecurity, and digital identification?

Thank you

Questions and comments welcome

